SMASIS2024 Webtool Training

Creating Sessions & Adding Session Organizers

Reviewing Draft Papers



Creating Sessions

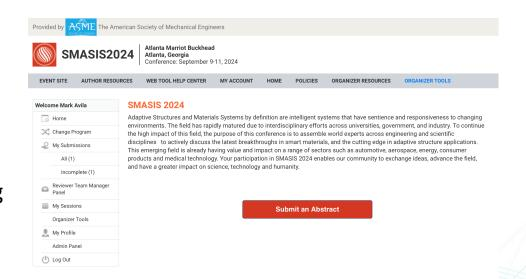


Access The Tool Site.

As a Track Chair login to:

https://smasis.secure-platform.com/a

Any issues logging in please email: toolboxhelp@asme.org





Access the Session Creation Page

- » Start building your sessions by clicking on the link:
- » https://smasis.secure-platform.com:443/a/organizations/main/solicitations/231/sessions/create
- » This link is unique to the SMASIS 2024 Conference.



Enter the session number and session title.

Create your first session.

Please use the correct session numbering format,

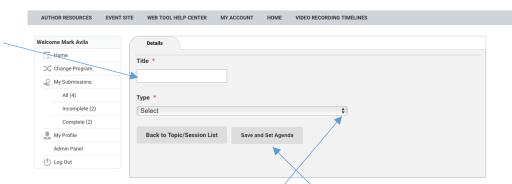
i.e. 01-01: Advanced Modelling for NDE

01 = Track Name

01-01 = Session Number

Remember, you need to add a session title after the number.

You may change the title but please keep the numbering format the same.



Select the session type: Technical Session

Click Save and Set Agenda



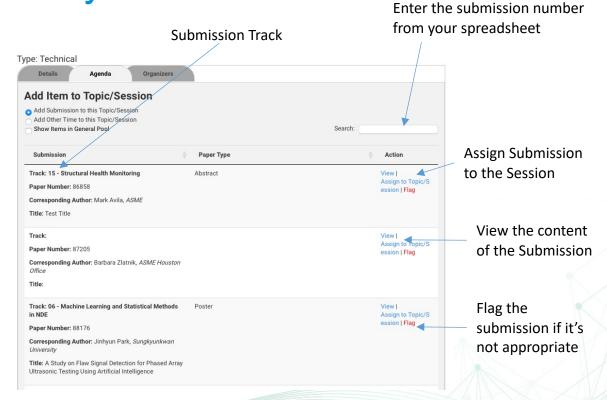
Assign submissions to your session

Select the paper from the list.

This list will display **ALL** submissions for the conference.

Please wait for list to load to see the track name.

You can also reference the attached spreadsheet for your paper numbers.



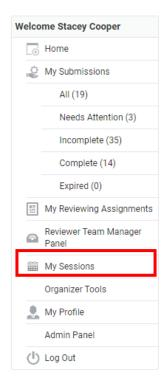


Adding Track Organizers

IF NEEDED



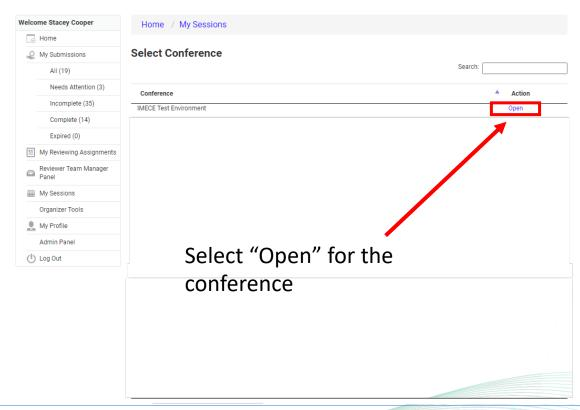
Navigate to My Sessions



- Login to your organizer account
- Select My Sessions or My
 Tracks/Sessions
 (Only Primary Track Organizer has access to do this)



Select the Conference





Select the Topic/Session

Name	Туре	Primary Contact	Email \$	# of Minutes	# of Items	Finalized	Action
01-01-01 Test Session	Technical Session	Cooper, Stacey	coopersl@asme.o rg	0 / 180	0	No	Edit Details
01-01-02	Technical Session	Cooper, Stacey	coopersl@asme.o rg	0 / 180	0	No	Edit Details
01-01-03	Technical Session	Cooper, Stacey	coopersl@asme.o rg	0 / 180	0	No	Edit Details
01-01-04 Public Session Test	Technical Session	Cooper, Stacey	coopersl@asme.o rg	15 / 180	1	No	Edit Details
01-02-05 My Test Session	Technical Session	Cooper, Stacey	coopersl@asme.o rg	0 / 180	0	No	Edit Details
01-02-06 My New Test Session	Technical Session	Cooper, Stacey	coopersl@asme.o rg	60 / 180	4	Yes	Edit Details
1-2 Aircraft	Technical Session	Cooper, Stacey	coopersl@asme.o rg	105 / 180	7	No	Edit Details
jack IE test	Topic	Cooper, Stacey	coopersl@asme.o rg	65 / 100	13	No	Edit Details
test	Technical Session	Cooper, Stacey	coopersl@asme.o rg	30 / 180	2	No	Edit Details
testing Session	Topic	Admin, System	noreply@secure- platform.com	90 / 90	6	Yes	View Details

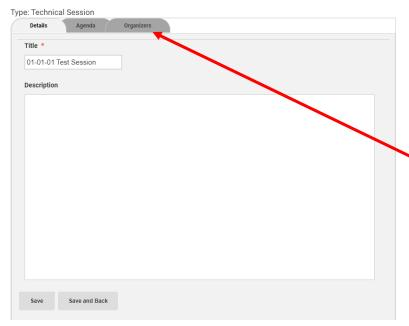
Select Edit Details

(Only the Primary Track Organizer will have this link!)



Select the Organizer Tab

01-01-01 Test Session



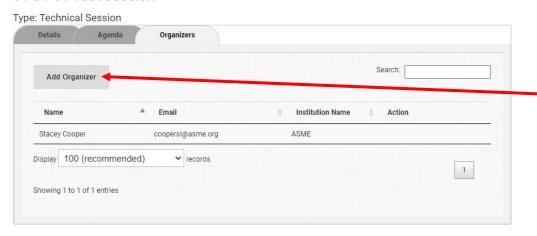
Select the Organizers tab

(Only the Primary Track Organizer will have this link!)



Adding Organizer

01-01-01 Test Session



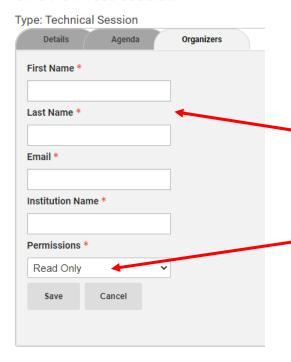
Click on the Add Organizer button

(Only the Primary Track Organizer will have this link!)



Complete Organizer Details

01-01-01 Test Session



Type in required fields.

(Make sure you have the email the co-organizers uses to login to ASME!)

Set the permissions to Collaborator

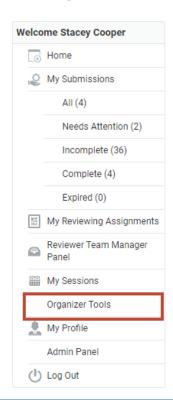
Co-Organizer will receive an email about the topic assignment.



Paper Review Process



Paper Review Process



- Login to your account
- Click on "Organizer Tools"



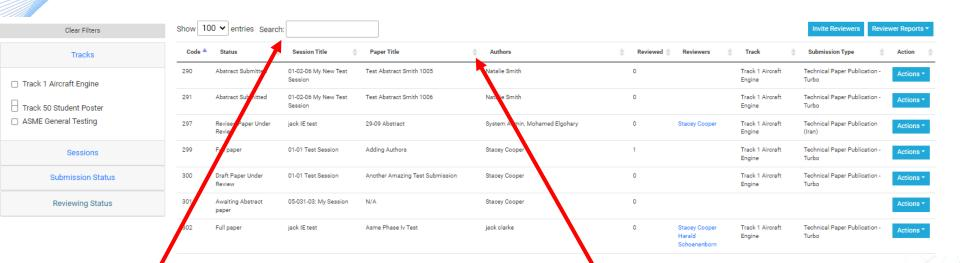
Paper Actions

Program Code	Program Name	Action
GT2021	4-Round (ASME Testing Only - OW DO NOT USE)	Actions ▼
3ROUND2020	3-Round (ASME Testing - OW DO NOT USE)	List Papers Program Statistics
TESTMTG	Test Meeting - June 2020	Email Reminders

- Click on "List Paper" to view the submissions.
 This will take you to the paper management screen.
- Ignore Program Statistics, this is not functional



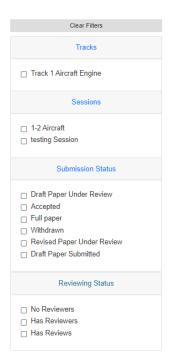
Paper List Screen



Search: Users can search by any text that may be displayed on the screen. Column sorting: Click on the arrows next to the column to sort in ascending or descending order.



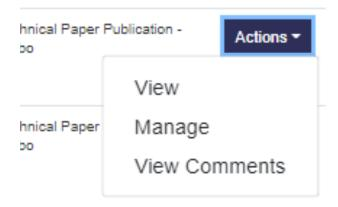
Filtering



- Filter by
 - Track
 - Topics/Session
 - Submission Status
 - Review Status
- Filtering will remain in place as you navigate through multiple pages.



Paper Actions



View

- Opens a new window to view submission details (abstract, authors, draft paper submission, revised draft paper submission).
- Click on the navigation links to view desired page.

Manage

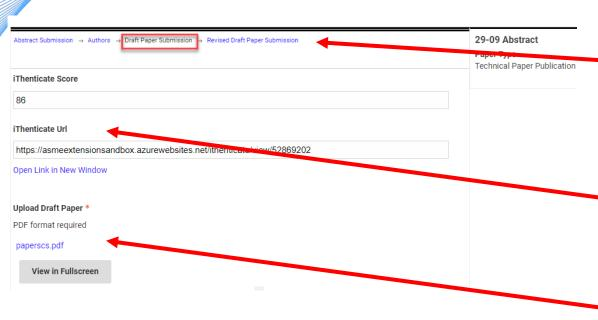
- Assign Reviewers
- Make Decision on Papers
- Click on Paper Title to view submission details.

View Comments

View Reviewer Inputs



Viewing the Submission

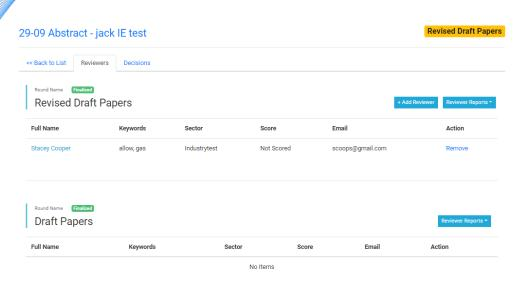


» View

- Follow the breadcrumb navigation at the top of the submission to view each round.
- View the <u>iThenticate</u> <u>score</u> and click on the link to view the report.
- View the draft paper.



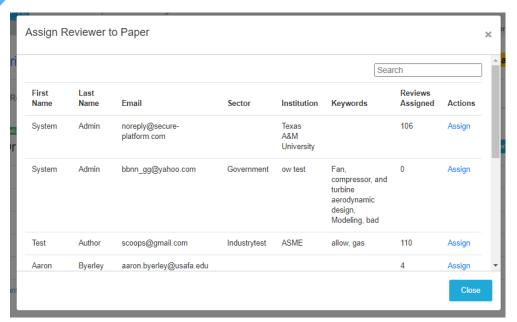
Paper Management Screen



- » Manage
- Defaults to Reviewer tab.
 - Add reviewers to the paper
 - Clicking on this button opens the reviewer database.
 - Download review reports
 - View reviewer status



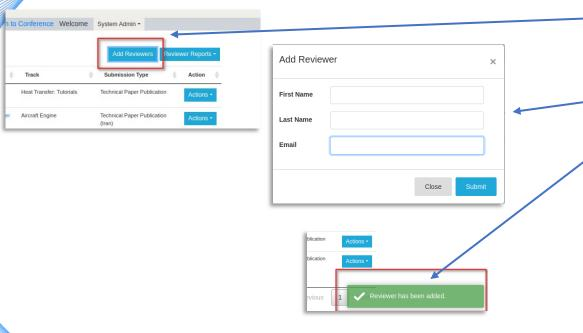
Adding a Reviewer to a Paper



- » Assigning Reviewers
- Search by
 - First or last name
 - Email address
 - Company
 - Keywords
- The number of papers assigned to the reviewer is displayed
- Click "assign" to add the reviewer to the paper.
 - Reviewers will receive an email notification for each assignment.



Can't Find Your Reviewer?



Go back to the main paper list screen and click on "Add Reviewers".

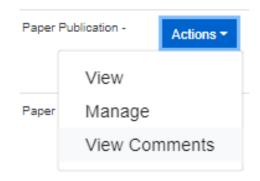
Enter the reviewer's first name, last name and email address*.

After clicking on "submit", a notification window will flash on the bottom right of your screen and an email will be sent to the reviewer.

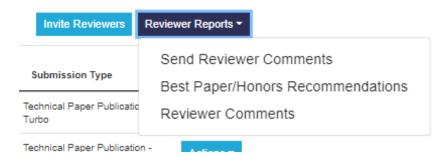
* Communicate with your reviewer first before entering an email address. Ask if an ASME account already exists and use the correct email address. Entering a wrong email address will delay the review process.



View Reviewer Comments



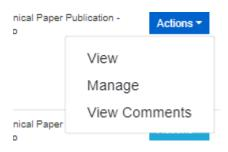
- Go to Actions > View Comments
- A new window will open displaying all reviewer inputs



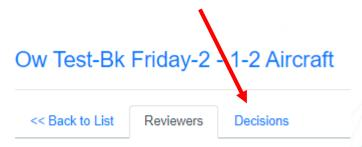
- Go to Reviewer Reports > Reviewer Comments
- This will download a comma separated file (csv) with all reviewer inputs that can be imported into Excel.



Make a Decision on the Paper

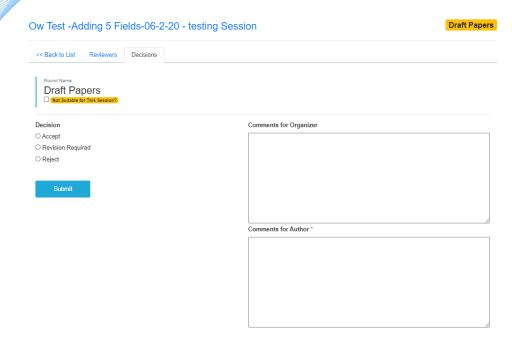


- Go to Actions > Manage
- This will take you to the <u>paper management</u> <u>screen</u>.
- Click on the "Decision" tab.





Submitting Your Decision



- Make your decision selection
 - Selecting "accept" will display the honors and journal recommendation options.
- Organizers can enter optional comments fellow Organizers.
- Fill in the required comments for the authors.



Email Reminders

Program Code	Program Name	Action
GT2021	4-Round (ASME Testing Only - OW DO NOT USE)	Actions *
3ROUND2020	3-Round (ASME Testing - OW DO NOT USE)	List Papers —Program Statistics
TESTMTG	Test Meeting - June 2020	Email Reminders

 Click on "Email Reminder" to view a list of emails that you can send out to your organizers and reviewers.

Please ignore the Program Statistics selection.



Email Reminder List

Name	Description	Last sent	Action
Incomplete Reviews	Manually sent to all Reviewers with list of incomplete reviews in Draft Papers	2/18/2021 11:22:45 AM	Send Reminder
Draft Papers Awaiting Review	Manually sent with list of incomplete reviews assigned to their session/track	3/1/2021 9:51:51 AM	Send Reminder
Draft Papers Awaiting Decision	Manually sent with list of Papers that have been reviewed 4 times, yet missing Decision assigned to their session/track	10/13/2021 6:53:56 AM	Send Reminder
Revised Draft Papers Awaiting Review	Manually sent with list of incomplete reviews assigned to their session/track		Send Reminder
Revised Draft Papers Awaiting Decision	Manually sent with list of Papers that have been reviewed 4 times, yet missing Decisions assigned to their session/track	10/13/2021 6:53:52 AM	Send Reminder
Abstracts Awaiting Review	Manually sent to all Reviewers with list of incomplete in Chort Abstracts		Cond Reminder

These are templated emails that cannot be customized. All have the deadlines posted in the Publication Schedule.

Clicking on Send Reminder will send out the email to the group of reviewers/organizers with incomplete actions and include a report for the user to download.



Resource Materials



iThenticate Guidelines

- » Prior to assigning reviewers, organizers will need to analyze any matching results over 15%
- » Two areas of concern: plagiarism (copying someone else's work), and lack of originality (copying your own previous published work)
- » When assessing a paper, consider:
 - Is there any source with high degrees of match (>15%), or are there just lots of <1% matches of phrases?
 - 50x < 1% = no problem
 - 1x 50% = problem
 - If there is a source with a high match, has that source been properly referenced in the paper?
 - Are the matches limited to the introduction, description of the analysis, experimental setup, etc., or are there high matches in the results and conclusions portions of the paper?



iThenticate Guidelines

If you have concerns, discus it with TPC. For feedback from ASME, email toolboxhelp@asme.org

Outcomes can be:

- » Reject the paper outright.
- » Caution the author about the concerns and request changes. These changes can include properly referencing papers with matches, and/or to reword sections to reduce the degree of outright copying. Organizer should check the final paper to make sure these directions have been followed. Proceed with reviews; reviewers should also comment on matches.
- » Let the paper go through with reviews with no special action.



Questions/Help

For any problems, email <u>toolboxhelp@asme.org</u> or join our twice-weekly (30-minutes) help center calls.

Tuesdays @ 10:00 am New York Time

Thursdays @ 2:00 pm New York Time

Join online

Meeting ID: 812 794 064

Password: 708266
One Tap Mobile:

+19292056099,,812794064# US (New York) +16699006833,,812794064# US (San Jose)

Dial by Your Location

+1 929 205 6099 US (New York) +1 669 900 6833 US (San Jose)

877 853 5247 US Toll-free 888 788 0099 US Toll-free Meeting ID: 812 794 064

Find your local number here.

Join online

Meeting ID: 277 957 717

Password: 625347
One Tap Mobile

+19292056099,,277957717# US (New York) +16699006833,,277957717# US (San Jose)

Dial by your Location

+1 929 205 6099 US (New York)

+1 669 900 6833 US (San Jose)

888 788 0099 US Toll-free

877 853 5247 US Toll-free

Meeting ID: 277 957 717

Find your local number <u>here</u>.

